

# WOMEN BODYWEAR GUIDE

WOMEN	EXTRA SMALL (XS)	SMALL (S)	MEDIUM (M)	LARGE (L)	EXTRA LARGE (XL)	1X	2X
	INCHES	INCHES	INCHES	INCHES	INCHES	INCHES	INCHES
CHEST	30-32	32-34	34-36	36-38	39-41	44-46	46-48
WAIST	22-24	24-25	26-28	28-30	31-33	35-37	37-39
HIPS	32-34	35-37	37-39	39-41	41-43	46-48	48-50
GIRTH	54-56	57-59	59-61	61-63	62-65	64-66	66-68
SIZE	2-4	4-6	8-10	10-12	14-16	16-18	18-20

1. Bust - widest point of chest

2. Waist - narrowest point of waist

3. Hip - widest point of hip

4. Girth - from the high point of shoulder, through legs



## CHILDREN'S BODYWEAR GUIDE

CHILDREN	TOTS (T)	SMALL (S)	INTERMEDIATE (I)	MEDIUM (M)	LARGE (L)	EXTRA LARGE (XL)
	INCHES	INCHES	INCHES	INCHES	INCHES	INCHES
CHEST	20-21	22-23	24-25	26-28	29-31	33-35
WAIST	19-20	21-22	21-23	23-25	26-26	30-32
HIPS	21-23	23-25	25-27	27-29	30-32	34-36
GIRTH	35-38	39-42	43-46	47-50	50-53	53-56
SIZE	2-4	4-5	6-6X	7-8	10-12	14-16

1. Bust - widest point of chest

2. Waist - narrowest point of waist

3. Hip - widest point of hip

4. Girth - from the high point of shoulder, through legs



# TWEEN BODYWEAR GUIDE

TWEEN	EXTRA SMALL (XS)	SMALL (S)	MEDIUM (M)	LARGE (L)	EXTRA LARGE (XL)
	INCHES	INCHES	INCHES	INCHES	INCHES
CHEST	22-23	24-25	26-28	29-31	33-35
WAIST	21-22	21-23	23-25	26-26	30-32
HIPS	23-25	25-27	27-29	30-32	34-36
GIRTH	39-42	43-46	47-50	50-53	53-56
SIZE	4.5	6-6X	7-8	10-12	14-16

1. Bust - widest point of chest

2. Waist - narrowest point of waist

3. Hip - widest point of hip

4. Girth - from the high point of shoulder, through legs



## **BOY'S BODYWEAR GUIDE**

BOYS	YOUTH SMALL (YS)	YOUTH MEDIUM (YM)	YOUTH LARGE (YL)
	INCHES	INCHES	INCHES
CHEST	26-28	28-30	30-32
WAIST	23-24	25-26	26-28
INSEAM	26	28	30

1. Chest - widest point of chest

2. Waist - narrowest point of waist

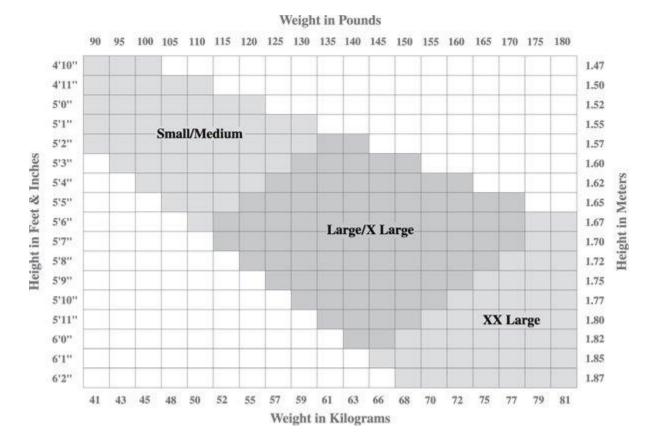
3. Inseam - measure to the ankle along inside of leg



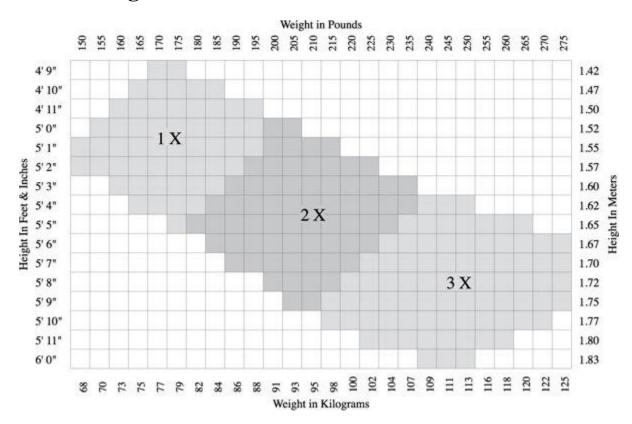
## **MEN'S BODYWEAR GUIDE**

MEN'S	SMALL (S)	MEDIUM (M)	LARGE (L)	EXTRA LARGE (L)	2XL
	INCHES	INCHES	INCHES	INCHES	INCHES
CHEST	34-36	36-38	38-40	40-42	42-44
WAIST	28-30	30-32	32-34	34-36	36-38
INSEAM	28	30	32	34	36

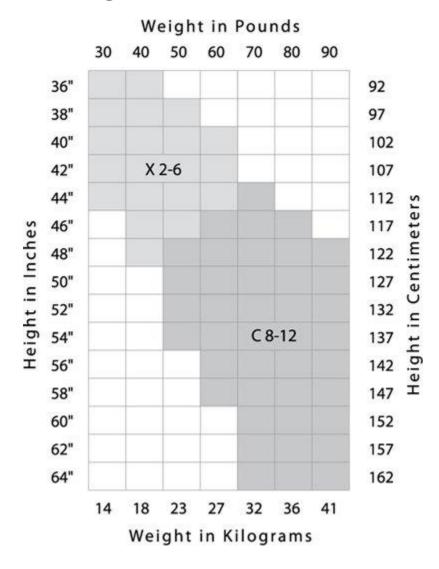
- 1. Chest widest point of chest
- 2. Waist narrowest point of waist
- 3. Inseam measure to the ankle along inside of leg



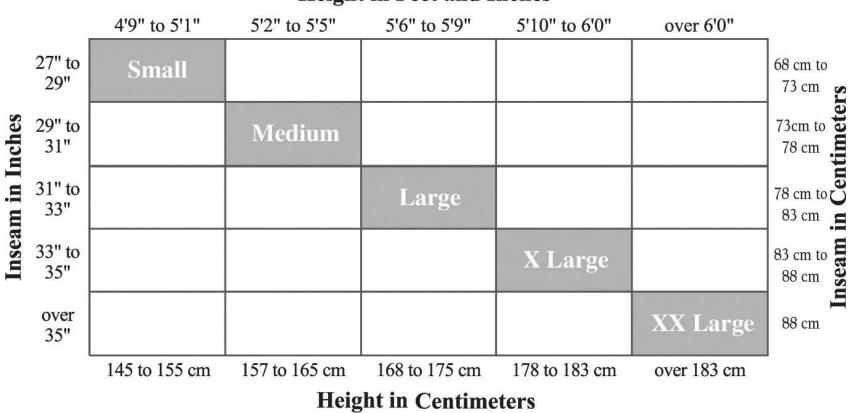
### Women Tights - Ultra Soft, Microfiber, Mesh, Studio Basics & Fishnet



### **Women Tights - Plus Sizes**



#### Girls Tights - Ultra Soft, Studio Basics, Mesh & Fishnet



#### Height in Feet and Inches