## **Pacer Gait Trainers 2018**

- **1. Measure** your client to determine the size you need. (See dimension chart for help.)
- **2. Select** the color and appropriate frame and bases.
- **3. Choose** the accessories you need.
- **4. Add** up the total cost.
- **5. Order** online in minutes at **Rifton.com**.
- **6. Call** us any time at **800.571.8198** if you need assistance.

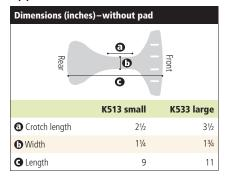


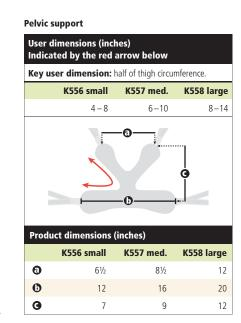
				K630 medium		K640 large		K650 XL	
1	Color			Red		Red		Red	
	CHOOSE					Blue		Blue	
						Gray		Gray	
						Lime green		Lime green	
						Pink		Pink	
	Upper frame	윉	Dynamic	K631	\$1,310	K641	\$1,480	K651	\$1,910
		CHOOSE	Standard	K632	\$775 🗌	K642	\$935 🗌	K652	\$1,365
	Standard base	용	With odometer	K633	\$640 🗌	K643	\$800 🗌	K653	\$1,180
		CHOOSE	Without odometer	K634	\$480 🗌	K644	\$645 🗌	K654	\$1,020
	Utility base (larger wheels)	CHO	With odometer	K635	\$880 🗌	K645	\$1,040	N/A	
		CHOOSE	Without odometer	K636	\$720 🗌	K646	\$885 🔲	N/A	
	Treadmill/stability base (comes in gray)	웆	Standard	K676	\$910 🗌	K676	\$910 🗌	N/A	
		CHOOSE	Wide	K678	\$1,020 🗌	K678	\$1,020 🔲	N/A	-
	Arm supports (pair)		Small arm prompts	K512	\$455 🗌	K512	\$455 🗌	K512	\$455
-		윤	Large arm prompts	K532	\$510 🗌	K532	\$510 🔲	K532	\$510
-		CHOOSE	Arm platforms	K697	\$340 🔲	K697	\$340 🔲	K697	\$340 [
			Arm platforms w/ handgrips	K696	\$390 🗌	K696	\$390 🔲	K696	\$390 [
	Handbrake for utility base (requires arm prompts)				\$270 🗌	K688	\$295 🗌	N/A	
•	Hand loops (pair)			K579	\$180 🗌	K579	\$180 🗌	K579	\$180 [
	Chest prompt	_	Small	K514	\$510 🗌	N/A		N/A	
		CHOOSE	Medium	K524	\$550 🗌	K524	\$550	K524	\$550
		SE	Large	K534	\$595 🗌	K534	\$595	K534	\$595
	Multi-position saddle	K674	\$910 🗌	K674	\$910 🗌	K674	\$910 [		
	Pelvic support (includes handholds)	СНООЅЕ	Small	K556	\$385 🗌	N/A		N/A	
			Medium	K557	\$405 🗌	K557	\$405	N/A	•
		SE	Large	K558	\$420 🔲	K558	\$420 🔲	K558	\$420 [
	Hip positioner (includes handholds)	£	Small	K513	\$385 🗌	K513	\$385	N/A	
		CHOOSE	Large	K533	\$420 🗌	K533	\$420 🔲	K533	\$420 [
	Hip positioner pad	윤	Small	K541	\$98 🗌	K541	\$98 🗌	N/A	
		CHOOSE	Large	K542	\$130 🔲	K542	\$130 🔲	K542	\$130
	Thigh prompts (pair)	운	Small	K515	\$380 🗌	K515	\$380 🗌	N/A	
		CHOOSE	Large	K535	\$450 🗌	K535	\$450 🗌	K535	\$450
ı	Ankle prompts for standard base (pair)				\$175 🗌	K684	\$190 🔲	K684	\$190 [
	Ankle prompts for utility base (pair)			K693	\$175 🗌	K694	\$195	N/A	
	Ankle prompts for treadmill/stability base (pair)			K664	\$195 🗌	K664	\$195 🔲	N/A	
	Additional handholds (pair)				\$105	K519	\$105 🗌	K519	\$105 [
	Communication tray	K698	\$350 🗌	K698	\$350 🔲	K698	\$350 [		
	Attendant guide bar				\$130 🗌	K689	\$130 🔲	N/A	
	Rifton accessories tote	K522	\$88 🗆	K522	\$88 🗆	K522	\$88 [		
tal		K630	\$	K640	\$	K650	\$		

## **Dimensions of the Pacer**

Key user din	nensions (inch	es)	K630 medium	K640 large	K650 XL					
Elbow height			24-35	32-47	34-49					
	Key user dimension: elbow height Measure the vertical distance from the bent elbow to the floor while the user is standing upright.									
Jt I	Choose the siz	ze that allows for growth.								
Item dimens	sions (inches)		K630 medium	K640 large	K650 XL					
Floor to top of	arm prompt		24-35	32 – 47	34-49					
Floor to top of	MPS (not tilted)*		$9\frac{1}{2} - 23\frac{1}{2}$	17-35	191/2 – 371/2					
Overall width		Standard base:	26	28	31½					
		Utility base:	30	32	N/A					
		Narrow treadmill/stability base:	35	35	N/A					
		Wide treadmill/stability base:	40	40	N/A					
Overall length		Standard base:	30	36	39¾					
		Utility base:	36	401/2	N/A					
		Treadmill/stability bases:	41	41	N/A					
Frame height		Standard & utility bases:	211/2-27	281/2-381/2	31-41					
		Treadmill/stability bases:	231/2-361/2	30-47	N/A					
Base height		Standard & utility bases:	141/2	16	181/2					
(without upper	frame)	Treadmill/stability bases:	21	21	N/A					
Frame weight (	lbs)	Standard base:	15	15½	221/2					
		Utility base:	181/2	191/4	N/A					
		Narrow treadmill/stability base:	271/2	271/2	N/A					
		Wide treadmill/stability base:	28	28	N/A					
		Standard upper:	71/2	91/2	11					
		Dynamic upper:	11½	131/2	15					
Dynamic upper	movement	Vertical:	3	3	3					
		Horizontal:	2	2	2					
Maximum tread	dmill width	Narrow treadmill/stability base:	29	29	N/A					
		Wide treadmill/stability base:	34	34	N/A					
Maximum tread	dmill height	Treadmill/stability bases:	11	11	N/A					
Maximum work	king load (lbs)		150	200	250					

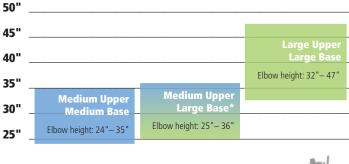
Hip positioner





## Size comparisons between the medium and large







\* If your client is already at the upper end of the medium size range, use a medium upper frame with a large lower base. Then as the client grows, convert the Pacer to the large size by getting only the large upper frame.



 $<sup>{}^{\</sup>star}$ This measurement is taken at the lowest frame and MPS height, and the highest frame and MPS height.